

G9-314-TC / G9-315-TC

G00G9314TC / G00G9315TC

Maxwell®

Shower only Trim Kit / Tub & Shower Trim Kit

SPECIFICATIONS



Features/Benefits

- 2.0 gpm (7.6 L/min) Maximum Flow Rate @ 80 psi
- Includes Treysta™ Pressure Balance Ceramic Disc Cartridge
- Requires Treysta™ Rough-In Valve, G00GS500 Series (Horizontal Inputs) or G00GS520 Series (Vertical Inputs)
- Includes Single-Function Viper™ Showerhead, G0049107
- Diverter on Tub Spout (Only for Tub & Shower Trim Kits Products)
- Accommodates Standard, Back-to-Back, and Thin Wall Installations
- 6" Metal Shower Arm



Available Color/Finishes

Standards & Certifications



Chrome

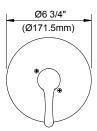
Please see gerber.com or current price list for available finishes. Finish is defined by additional suffix.

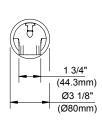


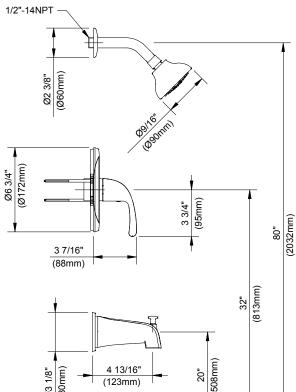


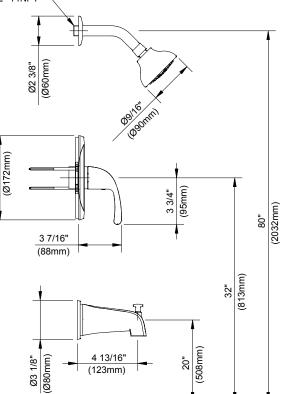


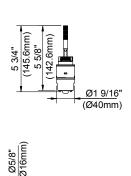


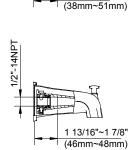












1 1/2"~2"

O		144 -		c -		- 4:	
ונוכ	om	itta	ıır	ITOI	rm	ан	nn:

Name: Contractor: Location: Contact #: