# **EUROPEAN COLLECTION**





**CORNER MODEL** 

Monterra (Self-Rimming)

**Unit Dimensions** 

60" deep x 60" deep x 23-3/4" high (26-3/8" w. neck rest)

### **Unit Features**

- Vacuum Formed Acrylic
- 2" Dia. Front Center Drain (see reverse side for location)
- 2-1/2" Dia. Overflow (see reverse side for location)
- Contoured Neck Rest (on each end)
- Pre-Leveled Fiberglass Base System
- Textured Floor Pattern

#### **Special Notes**

- Whirlpool System Available (see reverse side for details)
- Air System Available (see reverse side for details)
- Combination System Available (see reverse side for details)
- UL Listed Whirlpool & Air Systems

# **Unit / System Order Number**

Acrylic: CT-440 / 0ND (soaking tub)

CT-440 / 6J (EuroFlo System) CT-440 / AR3 (EuroAire System) CT-440 / 6J-AR3 (Combination System)

System Trim

Standard 6J Trim (order code): White trim on White unit (WHT) - Bone trim on Bone unit (BON) - Biscuit trim on Biscuit unit (BSC) -

Chrome trim (CHR)

# **EUROPEAN COLLECTION**

## **Order Number / Description**

6J: EuroFlo System includes: 6-Adjustable jets, 6-jet Back Jet Array w/ manual control, Aromatherapy diffuser, Chromatherapy light, low water sensor, twin air controls, electronic system control w/ timer, and 13.5 amp pump/motor.

Options: In-Line Heater (1\*) (order: ILH)
Ozone Generator (1\*) (order: OZG)
Manual Pillow Neck Jet (1\*) (order: PNJ)
(white cover std., black cover on dark units)
Electronic Back-Jet (1\*, 2\*, 4\*) (order: BJA-ES)
Trim Upgrade (1\*)

Brushed (satin) Nickel (order: 6J-SNK) Alternate Pump/Blower Location (1\*) (order: MP/B)

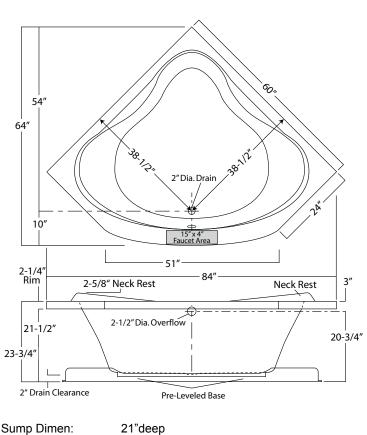
## **Order Number / Description**

AR3; EuroAire System (3\*) includes: (48) Perimeter air ports, electronic system control, and a 12.0 amp, 600-watt blower with ceramic heater.

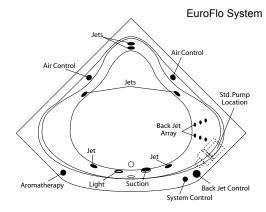
6J-AR3: EuroFlo & EuroAire System (3\*) on a single unit with an enhanced electronic control.

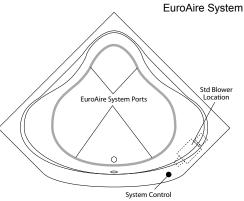
Notes: (1\*) Factory installed options

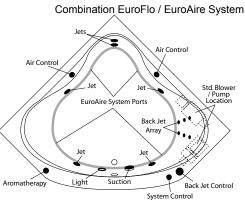
(2\*) Includes system control upgrade (3\*) Available on acrylic models only (4\*) Upgrade from manual back-jet array



Sump Dimen: 21"deep
Sump Capacity: 113 gal. (unoccupied - to overflow)
Whirlpool Operating: 82 gal.







Photographic images may include optional components and appear different than actual product.

Dimensions shown are maximum. Due to the nature of the materials involved, actual unit dimensions can vary (tolerances: +0 / -3/8 inch).

Oasis reserves the right to modify or discontinue product and/or associated equipment without prior written or verbal notification or obligation